

Impact of information processing speed on episodic memory in multiple sclerosis: a survival analysis

Bruno Lenne, Clémentine Luneau, Delphine Fleurion, Halima Mecheri, Béatrice Degraeve

▶ To cite this version:

Bruno Lenne, Clémentine Luneau, Delphine Fleurion, Halima Mecheri, Béatrice Degraeve. Impact of information processing speed on episodic memory in multiple sclerosis: a survival analysis. International Multiple Sclerosis Cognition Society (IMSCOG), May 2022, Bordeaux (France), France. hal-04205184

HAL Id: hal-04205184 https://univ-catholille.hal.science/hal-04205184v1

Submitted on 12 Sep 2023

HAL is a multi-disciplinary open access archive for the deposit and dissemination of scientific research documents, whether they are published or not. The documents may come from teaching and research institutions in France or abroad, or from public or private research centers. L'archive ouverte pluridisciplinaire **HAL**, est destinée au dépôt et à la diffusion de documents scientifiques de niveau recherche, publiés ou non, émanant des établissements d'enseignement et de recherche français ou étrangers, des laboratoires publics ou privés.

Impact of information processing speed IMSCOGS on episodic memory in multiple sclerosis : Bordeaux, 18-19th May 2022 a survival analysis.



Lenne, B.^{1,2, 3}, Luneau C.², Fleurion D.^{1,2, 3}, Mecheri, H.^{1, 3}, Degraeve, B.^{1, 3}

¹ Institut Catholique de Lille (ICL) / ² Groupement des hôpitaux de l'Institut Catholique de Lille (GHICL) ³ETHICS (EA7446) / 4Université Reims Champagne Ardenne, Laboratoire Cognition, Santé, Société (ER6291)

INTRODUCTION

- Episodic memory (EM) disorder is one of the most observed and complained cognitive deficits in MS (Chiaravalloti et DeLuca, 2008; Goverover et al., 2007). Nevertheless, the mechanism at the origin of this learning deficit is controversial in the literature (Saenz, 2014).
- Notably, the impact of reduced speed processing Information (SPI) on EM remains unclear, despite the importance of this possible relationship on rehabilitation strategies.

METHOD

Participants

	Controls (n=157)	RRMS (n=60)	SPMS (n=57)	PPMS (n=40)
Sex ration (W/M)	105/52	44/16	40/17	21/19
Age (mean /SD)	45.93 (10.02)	39.93 (9.15)	49.58 (8.42)	49.78 (9.96)
Educational level(mean / SD)	12.73 (2.18)	13.33 (2.63)	12.7 (2.41)	11.65 (2.83)
Disease duration (mean / SD)	/	7.66 (6.25)	20.14 (9.42)	7.97 (7.11)
EDSS (median / range)	/	2 [0 ; 5.5]	6 [3.5 ; 8]	6 [1 ; 8]

Material



• The Selective Reminding Test (SRT) is widely used to assess EM deficits in MS. Time limits or fixed number of trials make it difficult to distinguish between the effect of low ability and lack of time. In this line, a possible beneficial effect of extra-time on performance has been debated (Goverover et al., 2009).

OBJECTIVE

Use time-to-event data approach (survival analysis focuses on the time until twice recall the total word's list occurs at the SRT) to characterize the progression of learning in PwMS compared to matched healthy controls.

SRT (Buschke et al., 1987) uses a selective reminding procedure during 11 learning trials. In the first trial, the participant listens a list of 15 unrelated words and then repeat as many words as she/he can recall. On each subsequent trial, the participant is reminded only of the words that were not recalled on the previous one. The test is stopped after the 11 trials or after the participant recalls the 15 words on 2 consecutive trials.

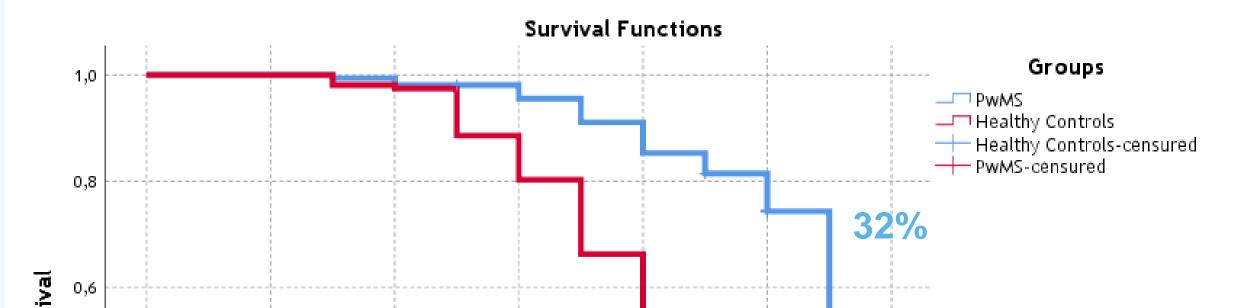
Statistic analysis

Time-to-event data approach (i.e., survival analysis, Kleinbaum & Klein, 2005), focuses on the time until a particular event (i.e. recalls the 15 words on two consecutive trials).

RESULTS

1) PwMS vs Healthy Controls

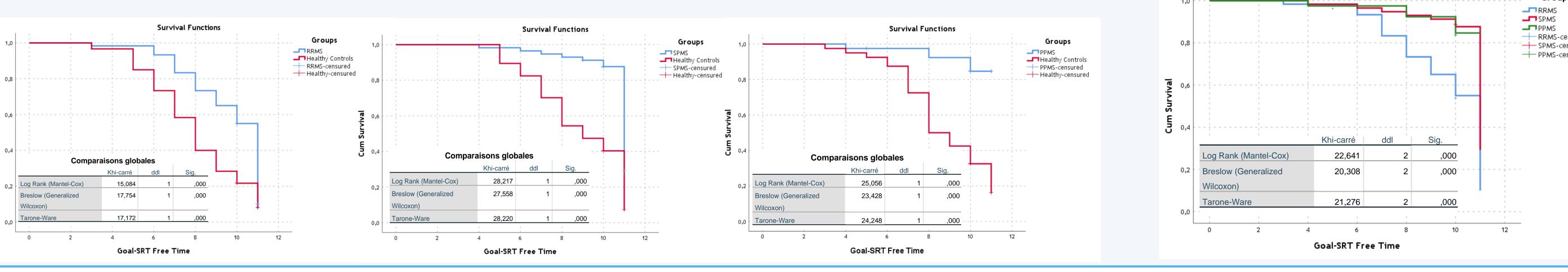
• 32% of patients manage to recall the entire list of words, twice consecutively (SRT-goal), compared to 79% of controls.

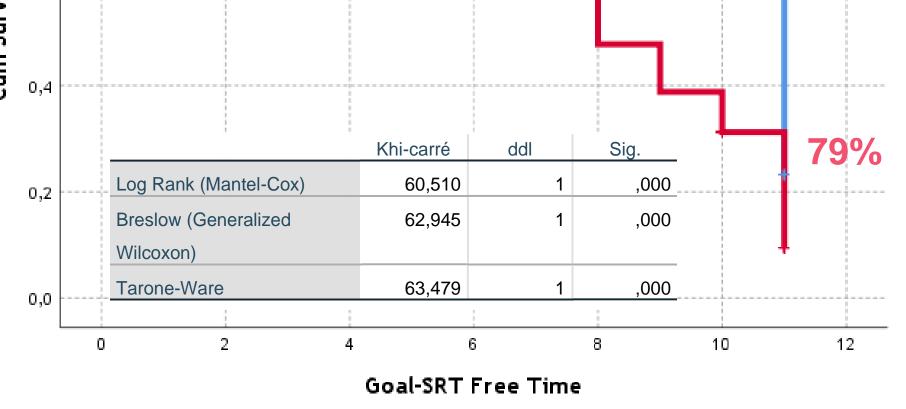


- The mean survival times (to achieve SRT-goal) decreased from 10.23-trials in patients ($IC_{95}[9.98; 10.45]$) to 8,48-trials in controls ($IC_{95}[8.14; 8.83]$), indicating that controls achieved the recall on two consecutive trials sooner than patients.
- Learning curves analysis showed a slow learning trend for patients. More and more patients completed the task as trials progress, but slower.

2) MS Phenotypes vs Healthy Controls

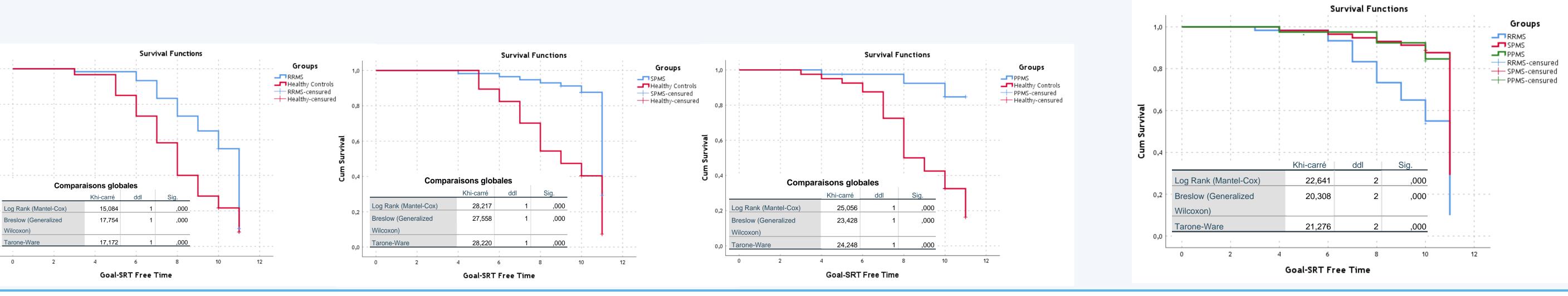
• Each MS-survival curves differs to their healthy controls matched, with an effect of MS on the ability to achieve the SRT-goal and an effect of the clinical form of the disease, to the detriment of progressive forms compared to relapsingremitting forms.





3) RRMS vs SPMS vs PPMS

- 60% of RRMS patients manage to recall the SRTgoal, compared to 16% of SPMS and 15% of PPMS.
- The mean survival times decreased from 9.6-trials in RRMS patients ($IC_{95}[9.17; 10.12]$) to 10.6-trials SPMS and PPSM patients (IC_{95} [10.2; 10.9]).



DISCUSSION

- Learning curves analysis showed a slow learning trend for patients. More and more patients completed the task as trials progress, but slower.
- The evolution of the learning would be broadly similar in MS and controls for the first six trials, favoured by the beneficial effect of rehearsals during an apprenticeship. In the 9th trials, the proportion of healthy subjects completing the task is significantly higher than that of patients. MS patients are less quickly able to learn a list of words than healthy, who requires a lower time, underline a slow learning over time in MS patients (DeLuca et al., 1994).
- Survival analysis provides a complementary assessment of EM to the traditional paradigm, and an innovative way to address slow-learning in MS. This study underlines a possible beneficial effect of extra-time on learning performance, such an "open-trial" procedure for SRT (DeLuca, 1994)

References

^{1.} Chiaravalloti, N. D., & DeLuca, J. (2008). Cognitive impairment in multiple sclerosis. The Lancet. Neurology, 7(12), 1139-1151, 2. DeLuca, J., Barbieri-Berger, S., & Johnson, S. K. (1994). The nature of memory impairments in multiple sclerosis: Acquisition versus retrieval. Journal of Clinical and Experimental Neuropsychology, 16(2), 183-189, 3. Goverover, Y., Genova, H., Hillary, F., & DeLuca, J. (2007). The relationship between neuropsychological measures and the Timed Instrumental Activities of Daily Living task in multiple sclerosis, 13(5), 636-644, 4. Goverover, Y., Hillary, F. G., Chiaravalloti, N., Arango-Lasprilla, J. C., & DeLuca, J. (2009). A functional application of the spacing effect to improve learning and memory in persons with multiple sclerosis. Journal of Clinical and Experimental Neuropsychology, 31(5), 513-522, 5. Saenz, A., Bakchine, S., Jonin, P.-Y., & Ehrlé, N. (2015). Atteinte de la mémoire épisodique verbale dans la sclérose en plaques : Revue critique des processus cognitifs concernés et de leur exploration. Revue Neurologique, 171(8-9), 624-645, 4.